Copyright (2000) American Institute of Physics. This article may be downloaded for personal use only. Any other use requires prior permission of the author and the PHYSICAL REVIEW B VOLUME 61, NUMBER 24 15 JUNE 2000-II

Effect of quantum interference in the nonlinear conductance of metallic microconstrictions

A. Namiranian

Institute for Advanced Studies in Basic Sciences, Gava Zang, Zanjan 45195-159, Iran

Yu. A. Kolesnichenko

Institute for Advanced Studies in Basic Sciences, Gava Zang, Zanjan 45195-159, Iran and B. Verkin Institute for Low Temperature Physics and Engineering, National Academy of Sciences of Ukraine, 47 Lenin Avenue, 310164 Kharkov, Ukraine

A. N. Omelyanchouk

B. Verkin Institute for Low Temperature Physics and Engineering, National Academy of Sciences of Ukraine, 47 Lenin Avenue, 310164 Kharkov, Ukraine (Received 3 February 2000)

The influence of the interference of electron waves, which were scattered by single impurities on nonlinear quantum conductance of metallic microconstrictions [as was recently investigated experimentally B. Ludoph *et al.*, Phys. Rev. Lett. **82**, 1530 (1999)] is studied theoretically. The dependence of the interference pattern in the conductance G(V) on the contact diameter and the spatial distribution of impurities is analyzed. It is shown that the amplitude of conductance oscillation is strongly dependent on the position of impurities inside the constriction.

I. INTRODUCTION

The scanning tunneling microscopy (STM) and the mechanically controllable break junction (MCB) techniques offer an opportunity to study the conductance of metallic contacts consisting of only a few atoms (quantum contacts). The electrical conductance of such contacts, at small bias voltage is proportional to the number of propagating electron modes, N, each one contributing an amount of $G_0 = 2e^2/h$. By increasing the diameter of the contact, the energies of modes continuously decreases, but the number of modes increases whenever a new mode fits into the constriction cross section. This number N is limited by the requirement that the kinetic energy for the transverse motion is smaller than the Fermi energy ε_F . When a new mode is occupied, a new quantum channel is opened. The conductance then undergoes a jump of G_0 . Such quantization of conductance has been observed in both two- and three-dimensional contacts with diameters comparable to Fermi wave length $\lambda_F = h/p_F$ (p_F is the Fermi momentum).²⁻⁶ Jumps in conductance are also expected to occur, at the constant contact diameter while bias voltage is varied. If the bias eV is larger than the distances between the energy levels of quantum modes, it is possible to change the number of opened modes by changing the voltage V. At a certain threshold voltage a channel is opened or closed for one direction of the electron wave vector along the constriction and consequently conductance suffers a $G_0/2$ stepwise change.7

Quantum interference effects have been studied in different mesoscopic systems. In ballistic metallic microconstrictions it manifests itself as fluctuations in conductance when a magnetic field or an electrical voltage is applied. Now experimental efforts have been done using MCB techniques, in order to measure conductance as a function of voltage in atomic-size point contacts. A prominent feature of these

measurements, is the existence of small random voltagedependent fluctuations in conductance, far from steps. The measurements¹¹ clearly indicate suppression of the fluctuations for conductance values near the integer multiples of the conductance quantum. Similar results have been reported by using a STM to show the strong voltage dependence of conductance of one-atom contacts at different temperatures. 12 It is generally believed that the observed oscillations in conductance are due to the quantum interference effects. 12 Ludoph and co-authors, 11 propose the following interpretation: The electron wave transmitted through the contact is backscattered to the contact by an impurity and then partially reflected at the contact. These waves interfere and change the total conductivity. The energy and thus the wave number of an injected electron into the channel, depends on the voltage. Consequently the interference pattern in conductance oscillates as electron wave number varies with the voltage.

Although the theory developed by Ludoph *et al.*¹¹ can explain the general feature of fluctuations, here we try to examine a different mechanism. Impurities (or defects) are assumed to be located inside the constriction, and the interference is effectively between waves scattered from the impurities. The existence of a few defects or impurities inside the constriction is rather natural considering the way the contact is formed. Using the model of a long microconstriction we can find the conductivity analytically. We discuss the theory of nonlinear electron transport through a mesoscopic microconstriction with a few impurities. We show that the nonlinear dependence of the quantum conductance on the voltage is obtained from this model. The form of this dependence is affected not only by the distances between impurities, but also by their positions inside the constriction.

In Sec. II the model Hamiltonian is discussed and is used to obtain a general expression for the nonlinear conductance. In Sec. III a δ -function potential is assumed for the interac-

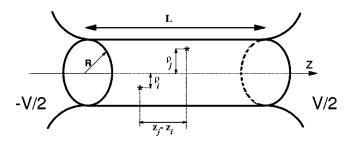


FIG. 1. The model of the quantum microconstriction in the form of a long channel of the radius *R*, which smoothly (on the Fermi length scale) connects two massive metallic reservoirs. The impurities inside the constriction are shown schematically.

tion of electrons with impurities and a simplified equation for the conductance is obtained. Within the framework of perturbation theory, a general analytical equation is also derived for conductance of the system, for an arbitrary number of quantum modes and an arbitrary number of impurities located in arbitrary positions. These analytical results are illustrated by numerical calculations for the contact in the form of a long cylindrical contact. A brief discussion of the result is given in Sec. IV.

II. GENERAL EQUATION FOR THE NONLINEAR CONDUCTANCE OF THE LONG QUANTUM MICROCONSTRICTION

Let us consider a long narrow constriction, which connects two bulk metals, assuming $eV \ll \varepsilon_F$. The geometry is shown in Fig. 1. We assume that the contact shape is smooth on the scale of the wavelength λ_F . This condition assures that different transverse modes pass through the ballistic contact independently (adiabatic approximation¹³). We also assume that the contact length is much larger than its diameter and we can neglect the constriction end effects. Under these approximations, the electrical field inside the contact far from the ends is negligible and the energy ε of ballistic electrons depends only on the sign of velocity along the contact axis. ^{14,15} The Hamiltonian H of the electrons contains the following terms:

$$H = H_0 + H_1 + H_{int}, (1)$$

where

$$H_0 = \sum_{n} \varepsilon_{\alpha} c_{\alpha}^{\dagger} c_{\alpha} \tag{2}$$

is Hamiltonian of free electrons, and

$$H_1 = \frac{eV}{2} \sum_{\alpha} \sin v_z c_{\alpha}^{\dagger} c_{\alpha} \tag{3}$$

describes the influence of applied bias voltage. H_{int} denotes interaction of electrons with impurities, and depends on the positions of impurities \mathbf{r}_i in the constriction; the operator $c_{\alpha}^+(c_{\alpha})$ creates (annihilates) a conduction electron with the wave function φ_{α} , and energy ε_{α} . The electron wave functions and eigenvalues are

$$\varphi_{\alpha}(\mathbf{r}) = \psi_{\beta}(\mathbf{R}) \exp\left(\frac{i}{\hbar} p_z z\right),$$
 (4)

$$\varepsilon_{\alpha} = \varepsilon_{\beta} + \frac{p_{z}^{2}}{2m_{e}},\tag{5}$$

where $\alpha = (\beta, p_z)$, β is the set of two transverse quantum numbers, p_z is the momentum of an electron along the contact axis, $\mathbf{r} = (\mathbf{R}, z)$, \mathbf{R} is a coordinate in the plain, perpendicular to the z axis, and m_e is the electron mass.

In zero approximation in H_{int} the current J_0 through the contact area S_c is

$$J_0 = eS_c Tr(v_z \rho_0), \tag{6}$$

where

$$\rho_0 = f_F(H_0 + H_1), \tag{7}$$

 $v_z = p_z/m$ is the electron velocity and f_F is the Fermi function. Using Eqs. (6) and (7), and wave function (4), we find the equation for the ballistic conductance:

$$G_1 = \frac{1}{2} G_0 \sum_{\beta} \left[f_F \left(\varepsilon_{\beta} + \frac{eV}{2} \right) + f_F \left(\varepsilon_{\beta} - \frac{eV}{2} \right) \right]. \tag{8}$$

At zero temperature and $V\rightarrow 0$, this formula describes the well known G_0 steps of quantum conductance and in the quasiclassical case it turns into the Sharvin conductance. ^{17,14}

In order to investigate the influence of single impurities on the nonlinear quantum conductance of the point contact, we use the method, which was developed by Kulik and others. ^{18,19} The change in the electrical current ΔJ is related to the rate of energy dissipation by the relation:

$$\Delta JV = \frac{dE}{dt} = \frac{d\langle H_1 \rangle}{dt}.$$
 (9)

The differential of $\langle H_1 \rangle$ with respect to time t is we obtained from the Heisenberg equation. The change ΔJ of the current due to interactions of electrons with impurities, would then be

$$\Delta JV = \frac{1}{i\hbar} \langle [H_1(t), H_{int}(t)] \rangle, \tag{10}$$

where

$$\langle \dots \rangle = Tr[\rho(t) \dots].$$
 (11)

All operators are in the interaction representation.

The statistical operator $\rho(t)$ satisfies the equation

$$i\hbar \frac{\partial \rho}{\partial t} = [H_{int}(t), \rho(t)], \tag{12}$$

which can be solved using perturbation theory in H_{int} (but for the arbitrary H_1):

$$\rho(t) = \rho_0 + \frac{1}{i\hbar} \int_{-\infty}^{t} dt' [H_{int}(t'), \rho_0] + \cdots$$
 (13)

We would then have

$$\Delta J = -\frac{1}{\hbar^2 V} \int_{-\infty}^{t} dt' Tr(\rho_0[[H_1, H_{int}(t)], H_{int}(t')]). \tag{14}$$

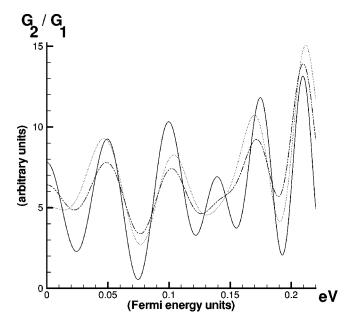


FIG. 2. The normalized conductance G_2/G_1 as a function of voltage in a three modes channel $(2\pi R = 4.2\lambda_F)$, for the different number k of impurities; k=2 for solid line, k=3 for dashed line, and k=4 for dotted line.

The decrease in total conductance $\Delta G = -G_2$, results in the quantum interference defined as

$$G_2 = -\frac{d\Delta J}{dV}. ag{15}$$

If the applied bias eV is much smaller than the differences between the energies ε_{β} of modes, Eq. (15) describes the dependence of total conductance on the voltage V.

III. THE CONDUCTANCE OSCILLATIONS

Now using the general Eqs. (14) and (15), we investigate the behavior of G_2 for the case of δ -function scattering potential. The Hamiltonian H_{int} can be written as

$$H_{int}(\mathbf{r}_{j}) = g \sum_{\alpha \neq \alpha'} \varphi_{\alpha}^{*}(\mathbf{r}_{j}) \varphi_{\alpha'}(\mathbf{r}_{j}) c_{\alpha}^{\dagger} c_{\alpha'}. \tag{16}$$

Here g is the coupling constant of the interaction of an electron with an impurity located in the point \mathbf{r}_i .

Substituting Eqs. (7) and (16) into Eq. (14), after some simple but cumbersome calculations we find

$$\Delta J = -\frac{e \pi}{2\hbar} g^2 \sum_{\alpha,\alpha'} \sum_{i,j} (\sin v_{z\alpha} - \sin v_{z\alpha'})$$

$$\times \varphi_{\alpha'}^*(\mathbf{r}_j) \varphi_{\alpha}^*(\mathbf{r}_i) \varphi_{\alpha'}(\mathbf{r}_i) \varphi_{\alpha}(\mathbf{r}_j)$$

$$\times (f_{\alpha'} - f_{\alpha}) \delta(\epsilon_{\alpha'} - \epsilon_{\alpha}), \tag{17}$$

where $f_{\alpha} = f_F(\varepsilon + eV/2\sin v_{z\alpha})$. At zero temperature $f_F = \Theta(\varepsilon_F - \varepsilon)$, Eq. (17) can be further simplified. Using the wave functions (4), we obtain for the nonlinear part of conductance the following equation:

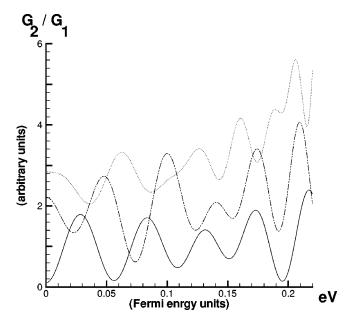


FIG. 3. The normalized conductance G_2/G_1 as a function of voltage for a channel with two impurities at different number of opened quantum modes; single mode $(2\pi R = 2.7\lambda_F)$ for the solid line, three modes $(2\pi R = 4.2\lambda_F)$ for the dashed line, and five modes $(2\pi R = 5.5\lambda_F)$ for the dotted line.

$$G_{2} = G_{0} \frac{\pi m_{e} g^{2}}{2} \sum_{\beta,\beta',i,j} \left\{ \cos \left[\frac{1}{\hbar} (p_{\beta}^{(+)} + p_{\beta'}^{(+)}) \Delta z_{ij} \right] \right.$$

$$\times \frac{1}{p_{\beta}^{(+)} p_{\beta'}^{(+)}} \Theta \left(\varepsilon_{F} - \varepsilon_{\beta} + \frac{eV}{2} \right)$$

$$\times \Theta \left(\varepsilon_{F} - \varepsilon_{\beta'} + \frac{eV}{2} \right) + \cos \left[\frac{1}{\hbar} (p_{\beta}^{(-)} + p_{\beta'}^{(-)}) \Delta z_{ij} \right]$$

$$\times \frac{1}{p_{\beta}^{(-)} p_{\beta'}^{(-)}} \Theta \left(\varepsilon_{F} - \varepsilon_{\beta} - \frac{eV}{2} \right)$$

$$\times \Theta \left(\varepsilon_{F} - \varepsilon_{\beta n'} - \frac{eV}{2} \right)$$

$$\times \Psi_{\beta'}^{*}(\mathbf{R}_{i}) \psi_{\beta}^{*}(\mathbf{R}_{i}) \psi_{\beta'}(\mathbf{R}_{i}) \psi_{\beta}(\mathbf{R}_{i}), \tag{18}$$

where

$$p_{\beta}^{(\pm)} = \sqrt{2m_e(\varepsilon_F \pm eV/2 - \varepsilon_{\beta})}.$$
 (19)

The cosine terms in the Eq. (18) describe the conductance oscillations due to the interference of electrons waves scattered by impurities. The transverse parts $\psi_{\beta}(\mathbf{R}_j)$ of wave functions contain the mesoscopic effect of impurity positions inside the constriction. Equation (18) diverges at $p_{\beta}^{(\pm)} = 0$. Physically it means that in the Born approximation, the slowly moving electron is repeatedly scattered on the impurity. In this case the perturbation theory (Born approximation) is not valid anymore, and we must take into account the interference of partial waves under the electron scattering by impurity. We assume that energy levels are not very close to the boundary energies $\varepsilon_F \pm eV/2$ and the quantity G_2 added to the ballistic conductance G_1 [Eq. (8)] is small.

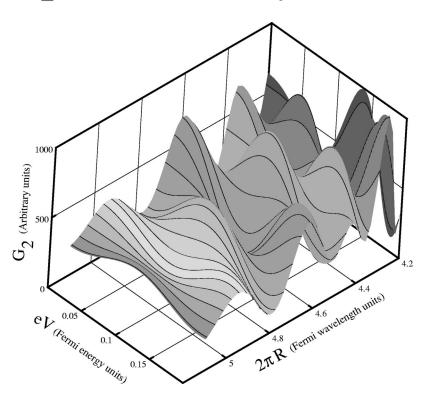


FIG. 4. The changing of the interference pattern in the $G_2(V)$ dependence of the three mode channel, which contains two impurities, with increasing the contact diameter. The distance between impurities and its distances from the contact axis is the same for all values of R. The radius R is changed in the interval, in which the number of opened quantum modes is constant.

For the numerical calculations we have used the freeelectron model of point contact consisting of two infinite half-spaces connected by a long ballistic cylinder of a radius R and a length L (Fig. 1).

In the limit $L \to \infty$ the electron wave functions $\varphi_{\alpha'}(\mathbf{r})$ and energies ε_{α} can be written as

$$\varphi_{\alpha'}(\mathbf{r}) = \frac{1}{\sqrt{\Omega} J_{m+1}(\gamma_{mn})} J_m \left(\gamma_{mn} \frac{\rho}{R} \right) \exp \left(i m \varphi + \frac{i}{\hbar} p_z z \right);$$
(20)

where

$$\varepsilon_{\alpha} = \varepsilon_{mn} + \frac{p_z^2}{2m_e}; \quad \varepsilon_{mn} = \frac{\hbar^2}{2m_e R^2} \gamma_{mn}^2.$$
 (21)

We have used cylindrical coordinates $\mathbf{r} = (\rho, \varphi, z)$ with z along the axis of cylinder. Here $a = (n, m, p_z)$ are the quantum numbers, $\Omega = \pi R^2 L$ is the volume of the channel, and γ_{mn} is the nth zero of the Bessel function J_m . Since the electron energy has degeneracy for azimuthal quantum number m (as a result of the symmetry of the model) quantum modes with $\pm m$ have the same contribution in conductance. In this model, Sharvin conductance has not only steps G_0 , but also steps $2G_0$. In Fig. 2 the dependence of the interference pattern on the number of impurities inside a constriction with constant radius is shown. It shows that as a result of the interference of electron waves, which were scattered by different impurities, the interference maxima in $G_2(V)$ dependence, may both be depressed and increased. The interference oscillation of the conductance depends strongly on the number of opened quantum modes that follows from the dependence of its maximum value of longitudinal electron momentum [see, Eq. (3)] on the contact size. The voltage dependence of G_2 for different contact sizes are shown in Fig. 3. Figure 4 illustrates how the changing in the nonlinear

dependence $G_2(V)$ changes with the contact size. It corresponds to the case of two impurities in the contact. The position of impurities and the number of opened quantum modes are kept constant. The difference in the interference oscillations is a result of the changing in the relative positions of nodes and maxima of the electron wave function from the points in which the impurities are situated.

IV. CONCLUSION

The dependence of quantum conductance of metallic ultrasmall contacts containing impurities on bias voltage has been theoretically studied. We have shown that impurities situated inside the quantum microconstriction produce a nonlinear dependence of the conductance on the applied voltage, which is the result of the interference of electron waves reflected by impurities. The transmission probability of the electron through constriction depends on the relation between the electron wave length λ and Δz_{ii} , the projection of distances between impurities along the channel. It is maximum when the condition $\Delta z_{ij} = n\lambda/2$ (*n* is integer) is satisfied. Since the electron momentum depends on the applied bias, one can change the transmission by changing the voltage. Our numerical calculations show that the resulting nonmonotonic dependence of the conductance, is similar in shape to the ones observed in experiment. 11,12 The amplitude of the interference pattern is sensitive to the transversal position of impurities inside the constriction. If the impurity is located near the point where the electron wave function corresponding to the nth quantum mode vanishes, then the decreasing of transmission of that mode would be negligible.

ACKNOWLEDGMENTS

We acknowledge fruitful discussion with M.R.H. Khajehpour and I.K. Yanson.

- ¹For review, see *Solid State Physics*, edited by H. Ehrenreich and Turnbull (Academic, New York, 1991), pp. 1–228.
- ²B. J. van Wees, H. van Houten, C. W. J. Beenakker, J. G. Williamson, L. P. Kouwenhoven, D. van der Marel, and C. T. Foxon, Phys. Rev. Lett. 60, 848 (1988).
- ³D. A. Wharam, M. Pepper, H. Ahmed, J. E. F. Frost, D. G. Hasko, D. C. Peacock, D. A. Ritchie, and G. A. C. Jones, J. Phys. C 21, L209 (1988).
- ⁴J. I. Pascual, J. Mendez, J. Gomez-Herrero, A. M. Baro, N. Garcia, and Vu Thien Binh, Phys. Rev. Lett. **71**, 1852 (1993).
- ⁵N. Agrait, J. G. Rodrigo, and S. Vieira, Phys. Rev. B **47**, 12 345 (1993).
- ⁶C. J. Muller, J. M. van Ruitenbeek, and L. J. de Jongh, Phys. Rev. Lett. **69**, 140 (1992).
- ⁷ A. M. Zagoskin, Pis'ma Zh. Éksp. Teor. Fiz. **52**, 1043 (1990) [JETP Lett. **52**, 435 (1990)].
- ⁸Y. Imry, *Introduction to Mesoscopic Physics* (Oxford, New York, 1997).
- ⁹P. A. Lee and A. D. Stone, Phys. Rev. Lett. **55**, 1622 (1985).
- ¹⁰P. A. M. Holweg, J. A. Kokkedee, J. Caro, A. H. Verbruggen, S. Radelaar, A. G. M. Jansen, and P. Wyder, Phys. Rev. Lett. 67, 2549 (1991).
- ¹¹B. Ludoph, M. H. Devoret, D. Esteve, C. Urbina, and J. M. van

- Ruitenbeek, Phys. Rev. Lett. 82, 1530 (1999).
- ¹²C. Untidt, G. Rubo Bollinger, S. Vieira, and N. Agrait, in *Quantum and Mesoscopic Phenomena and Mesoscopic Devices in Microelectronics* (Bilkent University, Ankara, Turkey, 1999), pp. 78.
- ¹³L. I. Glazman, G. B. Lesovik, D. E. Khmel'nitskii, and R. I. Shekhter, Pis'ma Zh. Éksp. Teor. Fiz. 48, 218 (1988) [JETP Lett. 48, 238 (1988)].
- ¹⁴I. O. Kulik, A. N. Omelyanchouk, and R. I. Shekhter, Fiz. Nizk. Temp. 3, 1543 (1977) [Sov. J. Low Temp. Phys. 3, 740 (1977)].
- ¹⁵I. O. Kulik and I. K. Yanson, Fiz. Nizk. Temp. **4**, 1267 (1978) [Sov. J. Low Temp. Phys. **4**, 596 (1978)].
- ¹⁶ A. Szafer and A. D. Stone, Phys. Rev. Lett. **62**, 300 (1989).
- ¹⁷ Yu. V. Sharvin, Zh. Éksp. Teor. Fiz. **48**, 984 (1965) [Sov. Phys. JETP **21**, 655 (1965)].
- ¹⁸I. O. Kulik, Pis'ma Zh. Éksp. Teor. Fiz. 5, 423 (1967) [JETP Lett. 5, 345 (1967)].
- ¹⁹I. O. Kulik, A. N. Omelyanchouk, and I. G. Tuluzov, Fiz. Nizk. Temp. **14**, 149 (1988) [Sov. J. Low Temp. Phys. **14**, 82 (1988)].
- ²⁰E. N. Bogachek, A. M. Zagoskin, and I. O. Kulik, Fiz. Nizk. Temp. **16**, 1404 (1990) [Sov. J. Low Temp. Phys. **16**, 796 (1990)].